Tregaskiss Hercules **

Issued March 2024 • Index No. HRC/1.9

MIG (GMAW)
Robotic Welding

Robotic MIG Gun

Quick Specs

Duty Cycle Rating

100%: 600 amp with Mixed Gases
Ratings are based on tests that comply with IEC 60974-7 standards

Processes

MIG (GMAW) Welding

Applications

High Deposition Robotic Welding Long Welds Flat or Horizontal Welding Position

Robots

ABB®, Motoman®, FANUC®, KUKA®, Panasonic®.

The Tregaskiss[®] Hercules[™] Robotic MIG Gun is a key component of the Hercules system, an **innovative single-arc solution that increases deposition rates by 30% or more without sacrificing weld quality or aesthetics**.

Like other Tregaskiss products, the **Hercules Robotic Gun is designed to maximize performance**, **longevity**, **accuracy**, **and ease of maintenance**.

Maximized Performance

- The system provides maximized electrical conductivity and optimized filler metal delivery to the weld puddle
- Lightweight, durable cable jacket protects the unicable, power cable and coolant lines from wear

Long Life

 Water-cooled module delivers superior cooling to the front-end consumables

Accuracy

- Keyway system accurately aligns the neck to the mounting arm for repeatability
- Neck checking fixture available to assess and maintain Tool Center Point (TCP)

Ease of Maintenance

- Compatible with Tregaskiss reamers for automated spatter removal from front-end consumables
- Automatic shut-off valves prevent water leakage during neck and cooling module replacement
- Replacement parts are quickly and easily serviced





Tregaskiss

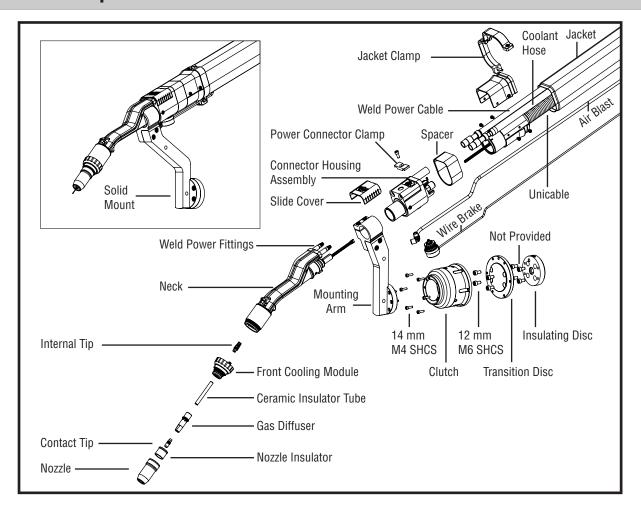
2570 North Talbot Road Windsor, Ontario NOR 1L0 Canada Phone: 1-855-MIGWELD (644-9353) (US & Canada)

+1-519-737-3000 (International)

Fax: 519-737-1530

For more information, visit us at Tregaskiss.com

System Components



Know Your Features

What's the difference between clutch and solid mount?

A clutch mount is designed to trigger an emergency stop to minimize damage in the event of a robotic collision, whereas a solid mount is not equipped with this functionality. Although many of today's robots are equipped with independent collision detection software and may not require this functionality in a robotic MIG gun, this option is sometimes selected during gun configuration as an additional safeguard.

Wire Brake

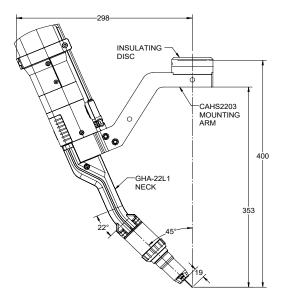
Standard on the Tregaskiss Hercules robotic MIG gun, wire brake holds wire to a consistent stick out (CTWD) to allow a repeatable tool center point (TCP) for touch sensing / seam tracking while the torch articulates. **40-60 psi maximum air supply is required** for proper operation. Wire brake requires the use of a jump liner.

Air Blast

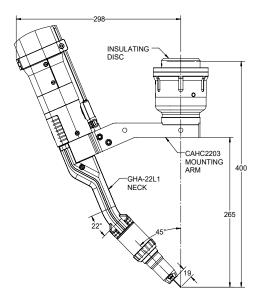
Air blast comes standard on Tregaskiss Hercules robotic MIG guns and utilizes compressed shop air to clear loose debris from front-end consumables, thereby reducing the frequency of nozzle cleaning. **80-100 psi maximum air supply is required** for proper operation.

Gun Configurations

22° Standard Configurations



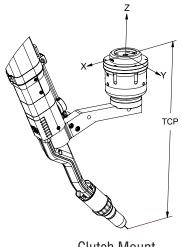
Solid Mount 400 mm (15.75") TCP, Neck GHA-22L1

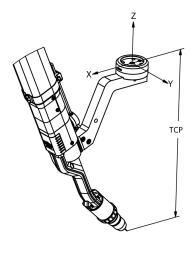


Clutch Mount 400 mm (15.75") TCP*, Neck GHA-22L1

^{*} Mounting to a through-arm robot (using a 59DT-xxx transition disc) will impact TCP

Center of Mass Information





Clutch Mount

Solid Mount

Standard Configurations - Clutch Mount				
22 Degree	Х	Υ	Z	Weight
400 mm TCP (Neck Part # GHA-22L1)	161.48 mm	83 mm	-43.51 mm	5.55 kg

Standard Configurations - Solid Mount				
22 Degree	Х	Υ	Z	Weight
400 mm TCP (Neck Part # GHA-22L1)	182.85 mm	90 mm	-73.27 mm	4.48 kg

Consumable Options

Hercules™ Nozzles

Part Number Description

N-H58T1-10 5/8" bore, flush tip, tapered; qty. 10 (for use with CAHC2201 and CAHS2201 mounting arms) 5/8" bore, flush tip, tapered (long), qty. 10 (for use with CAHC2203 and CAHS2203 mounting arms) N-H58T3-10*

Hercules Contact Tips

Part Number Description

T-H052CA-10 for 0.052" (1.3 mm) wire, copper; qty. 10 T-H116CA-10 for 1/16" (1.6 mm) wire, copper; qty. 10

Hercules Teach Tips

Part Number Description

Teach tip for 0.748" (19 mm) CTWD, qty. 1 **T-H19TT**

^{*}For MIG guns manufactured after May 2024

Consumable Options (Continued)

Hercules Internal Tips

Part Number Description

T-H052WB-10 Internal tip for 0.052" (1.3 mm) wire; qty. 10 **T-H116WB-10** Internal tip for 1/16" (1.6 mm) wire; qty. 10

Hercules Gas Diffusers

Part Number Description

D-HTL-05 Gas diffuser; qty. 5 (for use with CAHC2201 and CAHS2201 mounting arms) **D-HTL2-5*** Gas diffuser (long); qty. 5 (for use with CAHC2203 and CAHS2203 mounting arms)

Hercules Nozzle Insulators

Part Number Description

P-HA16-10 Nozzle insulator, Hercules; qty. 10

Hercules Ceramic Insulator Tubes

Part Number Description

P-HA18-10 Ceramic insulator tube, Hercules; qty. 10 (for use with CAHC2201 and CAHS2201 mounting arms)
P-HA22-10* Ceramic insulator tube (long), Hercules; qty. 10 (for use with CAHC2203 and CAHS2203 mounting arms)

Tregaskiss® Conventional Liners

Part Number	Description
415-116-6	for 0.052" (1.3 mm) - 1/16" (1.6 mm) wire; 6' (1.8 m)
415-116-10	for 0.052" (1.3 mm) - 1/16" (1.6 mm) wire; 10' (3.05 m)
415-116-15	for 0.052" (1.3 mm) - 1/16" (1.6 mm) wire; 15' (5.0 m)

Hercules Jump Liners

Part Number Description

P-HA17 for 0.052" (1.3 mm) - 1/16" (1.6 mm) wire

Components

Necks

Part Number Description

GHA-22L1 Neck, 22 degree, medium length

Cable Assemblies

Part Number	Description	Part Number	Description
C030-HA01	Cable assembly, wire brake, 3.0 ft	C070-HA01	Cable assembly, wire brake, 7.0 ft
C035-HA01	Cable assembly, wire brake, 3.5 ft	C075-HA01	Cable assembly, wire brake, 7.5 ft
C040-HA01	Cable assembly, wire brake, 4.0 ft	C080-HA01	Cable assembly, wire brake, 8.0 ft
C045-HA01	Cable assembly, wire brake, 4.5 ft	C085-HA01	Cable assembly, wire brake, 8.5 ft
C050-HA01	Cable assembly, wire brake, 5.0 ft	C090-HA01	Cable assembly, wire brake, 9.0 ft
C055-HA01	Cable assembly, wire brake, 5.5 ft	C095-HA01	Cable assembly, wire brake, 9.5 ft
C060-HA01	Cable assembly, wire brake, 6.0 ft	C100-HA01	Cable assembly, wire brake, 10.0 ft
C065-HA01	Cable assembly, wire brake, 6.5 ft	C110-HA01	Cable assembly, wire brake, 11.0 ft

^{*} For MIG guns manuafactured after May 2024

Components (Continued)

Coolant Return Hoses	(NOTE: Hose length should be 1.	.5' longer than the cable assembly)

Part Number	Description	Part Number	Description
P-HA09-045	Hose, 4.5 ft; for 3.0 ft cable assembly	P-HA09-085	Hose, 8.5 ft; for 7.0 ft cable assembly
P-HA09-050	Hose, 5.0 ft; for 3.5 ft cable assembly	P-HA09-090	Hose, 9.0 ft; for 7.5 ft cable assembly
P-HA09-055	Hose, 5.5 ft; for 4.0 ft cable assembly	P-HA09-095	Hose, 9.5 ft; for 8.0 ft cable assembly
P-HA09-060	Hose, 6.0 ft; for 4.5 ft cable assembly	P-HA09-100	Hose, 10.0 ft; for 8.5 ft cable assembly
P-HA09-065	Hose, 6.5 ft; for 5.0 ft cable assembly	P-HA09-105	Hose, 10.5 ft; for 9.0 ft cable assembly
P-HA09-070	Hose, 7.0 ft; for 5.5 ft cable assembly	P-HA09-110	Hose, 11.0 ft; for 9.5 ft cable assembly
P-HA09-075	Hose, 7.5 ft; for 6.0 ft cable assembly	P-HA09-115	Hose, 11.5 ft; for 10.0 ft cable assembly
P-HA09-080	Hose, 8.0 ft; for 6.5 ft cable assembly	P-HA09-125	Hose, 12.5 ft; for 11.0 ft cable assembly

Weld Power Cables (NOTE: Power cable length should be 1.5' longer than the cable assembly)

Part Number	Description	Part Number	Description
P-HA10-045	Power cable, 4.5 ft; for 3.0 ft cable assembly	P-HA10-085	Power cable, 8.5 ft; for 7.0 ft cable assembly
P-HA10-050	Power cable, 5.0 ft; for 3.5 ft cable assembly	P-HA10-090	Power cable, 9.0 ft; for 7.5 ft cable assembly
P-HA10-055	Power cable, 5.5 ft; for 4.0 ft cable assembly	P-HA10-095	Power cable, 9.5 ft; for 8.0 ft cable assembly
P-HA10-060	Power cable, 6.0 ft; for 4.5 ft cable assembly	P-HA10-100	Power cable, 10.0 ft; for 8.5 ft cable assembly
P-HA10-065	Power cable, 6.5 ft; for 5.0 ft cable assembly	P-HA10-105	Power cable, 10.5 ft; for 9.0 ft cable assembly
P-HA10-070	Power cable, 7.0 ft; for 5.5 ft cable assembly	P-HA10-110	Power cable, 11.0 ft; for 9.5 ft cable assembly
P-HA10-075	Power cable, 7.5 ft; for 6.0 ft cable assembly	P-HA10-115	Power cable, 11.5 ft; for 10.0 ft cable assembly
P-HA10-080	Power cable, 8.0 ft; for 6.5 ft cable assembly	P-HA10-125	Power cable, 12.5 ft; for 11.0 ft cable assembly

Jackets

Part Number	Description	Part Number	Description
P-HA13-030	Jacket; for 3.0 ft cable assembly	P-HA13-070	Jacket; for 7.0 ft cable assembly
P-HA13-035	Jacket; for 3.5 ft cable assembly	P-HA13-075	Jacket; for 7.5 ft cable assembly
P-HA13-040	Jacket; for 4.0 ft cable assembly	P-HA13-080	Jacket; for 8.0 ft cable assembly
P-HA13-045	Jacket; for 4.5 ft cable assembly	P-HA13-085	Jacket; for 8.5 ft cable assembly
P-HA13-050	Jacket; for 5.0 ft cable assembly	P-HA13-090	Jacket; for 9.0 ft cable assembly
P-HA13-055	Jacket; for 5.5 ft cable assembly	P-HA13-095	Jacket; for 9.5 ft cable assembly
P-HA13-060	Jacket; for 6.0 ft cable assembly	P-HA13-100	Jacket; for 10.0 ft cable assembly
P-HA13-065	Jacket; for 6.5 ft cable assembly	P-HA13-110	Jacket; for 11.0 ft cable assembly

Unicables

Part Number	Description	Part Number	Description	Part Number	Description
P-HA20-030	Unicable, 3.0 ft	P-HA20-060	Unicable, 6.0 ft	P-HA20-085	Unicable, 8.5 ft
P-HA20-035	Unicable, 3.5 ft	P-HA20-065	Unicable, 6.5 ft	P-HA20-090	Unicable, 9.0 ft
P-HA20-040	Unicable, 4.0 ft	P-HA20-070	Unicable, 7.0 ft	P-HA20-095	Unicable, 9.5 ft
P-HA20-045	Unicable, 4.5 ft	P-HA20-075	Unicable, 7.5 ft	P-HA20-100	Unicable, 10.0 ft
P-HA20-050	Unicable, 5.0 ft	P-HA20-080	Unicable, 8.0 ft	P-HA20-110	Unicable, 11.0 ft
P-HA20-055	Unicable, 5.5 ft				

Front Cooling Module

Part Number	Description
P-HA02	Front cooling module, Hercules
P-HA02-8	Front cooling module insulator, Hercules
P-HA02-10-2	Buna-N square o-ring; 2.5mm wide, 18mm O.D., 13mm I.D.; qty.2
P-HA02-12-2	Viton o-ring; 1.5mm wide, 24mm O.D., 21mm I.D.; qty. 2
P-HA02-11-10	#008 Viton o-ring for cooling module and neck fittings; qty. 10
P-HA03-3-2	Viton o-ring; 2mm wide, 36mm O.D., 32mm I.D.; qty. 2

Components (Continued)

Slide Cover	
Part Number	Description
P-HA11	Slide cover, Hercules
Jacket Clamp	
Part Number	Description
P-HA12	Jacket clamp, Hercules
Air Blast Kit	
Part Number	Description
508-A	Air blast kit

Neck	Cover	Kit

Part Number Description

GHA-22L1C Neck Cover Kit, Hercules

Wire Brake Kit

Part Number Description

WB-599-116 Wire brake kit for 0.052"-1/16" wire

Mounting Options

Insulating/Transition Discs

For ABB® Robots		For KUKA® Robots	
59D02	IRB6, IRB140, 1400, 1500, 1600, 2000, 4000, M97A	59D02	KR5 arc, KR6, KR6-2, KR6 arc, KR6 KS, KR16 L6, KR16 L6 arc,
	IRB2400L		KR16 LS KS
59D04	IRB2400-10, IRB2400-16, IRB2600, IRB440L, IRB4600-20/2.5	59D05	KR5 R1400, KR6 R700 sixx, KR6 R900 sixx, KR10 R900 sixx,
59DT-011	IRB1600ID (kit includes transition disc and 59D02 insulating disc)		KR10 R1100 sixx, KR6 R1820, KR8 R1620, KR10 R1420
		59D06	KR16, KR16-2, KR16 S, KR16 KS, KR30 L16-2
<u>For FANUC® Robots</u>		59DT-006	KR30, KR60, KR60 L45, KR60 L30 (kit includes transition disc
59D02	100, 100i, 120iB, S-6, M710-20L		and 59D02 insulating disc)
59D05	ArcMate 50iB, 50iC	59DT-012	KR16 HW (kit includes transition disc and 59D02 insulating disc)
59DT-003	100iC, 100iC-12, 100iC-6L, 100iC-7L, 100iC-8L, 120iC, 120iC-10L,		
	120iC-12L, M710iC-12L (kit includes transition disc and 59D01	For Yaskawa® Motoman® Robots	
	insulating disc)	59D02	K6A, K10S, SK6, SK16, SK16X, HP6, HP50-20, MH50-20,
59DT-010	100iD, 100iD-10L (kit includes transition disc and 59D01		MH6, SSF2000, UP6, UP20
	insulating disc)	59D05	K35, HP3, HP3C, HP3JC, MH5, MH5L, SV3
		59D07	MH5, MH5L
For Panasonic® Robots		59DT-001	MH50 (kit includes transition disc and 59D02 insulating disc)
59D03	VR-008A, VR-006A, VR-005C, VR-005LII, AW-010A, AW-8010,	59DT-002	EA Series (kit includes transition disc and 59D03
	AW-005A, AW-005C, AW-005CL, AW-006A, VR-006AL,		insulating disc)
	TL-1800, TL-2000, TA-1600, TA-1800, TA-2000	59DT-008	MA1440, AR1440, MH12, MA2010, AR2010, MA3120, MH4,
59DT-005	TM Series (kit includes transition disc and 59D02 insulating disc)		AR1730 (kit includes transition disc and 59D01 insulating disc)

Gun Mounts

Part Number Description

TCA1 Robotic safety clutch

Mounting Arms; Refer to Gun Configurations for dimensional information

Part Number Description

CAHC2203* Mounting arm for 22 degree neck, clutch mount; 400 mm TCP (for long consumables)

CAHS2203* Mounting arm for 22 degree neck, solid mount; 400 mm TCP (for long consumables)

^{*}For MIG guns manuafactured after May 2024

Power Pins

Power Pins and Guide Caps

Part Number Description Part Number Description

214-1 Miller® Power Pin 214-116 Miller® Power Pin Guide Cap

Peripherals & Accessories



TOUGH GUN TT4 Reamer Power Through Weld Spatter for Increased Uptime and Weld Quality

TOUGH on spatter and operates reliably in the harshest welding environments. Automating spatter removal will help extend the life of your robotic MIG guns and consumables, benefitting both your bottom line and your production uptime and throughput.

VISIT Iregaskiss.com/robotic-nozzle-cleaning-stations for ordering information.

Reamer Components

RCT-01 Cutter blade, 5/8" (15.9 mm) bore

TR-2150 4-sided v-block

WC-400 Wire cutter for TT4A (analog) and

TT4E (Ethernet) Reamers

TOUGH GARD® Multi-Feed System



Eliminate the need to frequently refill sprayer reservoirs with the TOUGH GARD Multi-Feed System from Tregaskiss. Feed up to 10 TOUGH GUN Reamer units from a single 5-gallon or 55-gallon drum of TOUGH GARD Anti-Spatter Liquid.

Multi-Feed Adapter and Multi-Feed System

TT4-MF-100 Multi-Feed Adapter

TG-103-05-2 for 5-Gallon pail (up to 2 nozzle cleaning stations)
 TG-103-05-10 for 5-Gallon pail (up to 10 nozzle cleaning stations)
 TG-103-55-10 for 55-Gallon drum (up to 10 nozzle cleaning

stations)

TOUGH GARD Multi-Feed System Hose (sold separately)

TG-103-100 100' Multi-Feed Hose (UV Rated) **TG-103-200** 200' Multi-Feed Hose (UV Rated)

TOUGH GARD Anti-Spatter Liquid

This ready-to-use water-soluble, non-toxic product creates a sacrificial surface that reduces spatter adhesion. This prolongs the life of your consumables and minimizes downtime due to nozzle cleaning which can help reduce your operating and maintenance costs.



TOUGH GARD Anti-Spatter Liquid

TG-101-05 5 U.S. Gallon / 18.92 L **TG-101-55** 55 U.S. Gallon / 208.3 L **TG-101-01** 1 U.S. Gallon / 3.78 L

TG-101-32SP 25.36 fl. oz. / 750 mL (spray bottle)

TG-101-14S 14 fl. oz. / 414 mL

Neck Checking Fixture

The Hercules Neck Checking Fixture allows you to verify and re-master your tool center point (TCP). In the event of a collision, this fixture can be used to realign the neck.



Neck Checking Fixture

G-405CAH Neck Checking Fixture for Hercules necks **G-GHA-7** Pointer for Hercules neck checking fixture

IMPORTANT NOTE: Pointer part number G-405-7 is required when using G-405CAH neck checking fixture with standard Tregaskiss necks

Ordering Information

Step #1 - Hercules Robotic MIG Gun

H C 1 0 A 1 0 A 22 degree A 22 degree A 3.0' C N-H58T3 W 0.052" (1.3 B 3.5' C 4.0' D 4.5')	
B 3.5' Y 1/16" (1.6 n	
C 4.0'	<u>, i </u>
	m)
D 45'	 '
U 4.5	
E 5.0'	
F 5.5'	
G 6.0'	
Н 6.5'	
J 7.0'	
К 7.5'	
L 8.0'	
M 8.5'	
N 9.0'	
P 9.5'	
R 10.0'	

S 11.0'

Step #2 - Insulating/Transition Discs Select your insulating disc from page 6 and enter it here:	
Step #3 - Mounting Arms	
Select your mounting arm from page 7 and enter it here:	

Brand and product names shown above are trademarks of their respective owners.

Tregaskiss®, TOUGH GUN®, and TOUGH GARD® are trademarks of Tregaskiss, a division of ITW Canada Inc. Hercules™ is a trademark of Miller Electric Mfg. LLC.

Subject to Change – The information presented in this spec sheet is accurate to the best of our knowledge at the time of printing. Please visit Tregaskiss.com for the most up-to-date information.

Distributed By:

